







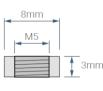


# PS-12170 FR 12V 18.0 AH @ 20-hr. 12V 17.0 AH @ 10-hr.

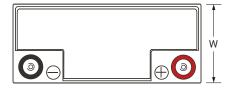
**Rechargeable Sealed Lead Acid Battery PS – General Purpose Series** 

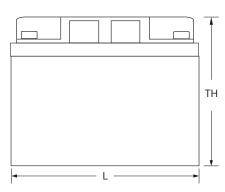
## TERMINALS: (mm)

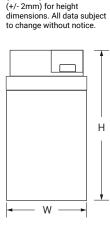
T15: Threaded insert with 5mm stud fastener



## T15 Stocked in EU (Contact us for other terminal types) **DIMENSIONS:** inch (mm)







7.15 (181.5)

3.01 (76.5)

6.59 (167.5) TH: 6.59 (167.5)

Tolerances are +/- 0.04 in. (+/- 1mm) and +/- 0.08 in.

L: W:

H:

**POWER-SONIC EMEA** 

T NL: + 31 33 7410 700

T UK: + 44 1268 560 686

TFR: + 33 344 32 18 17

Power-Sonic EMEA

(EMEA - EUROPE, MIDDLE EAST AND AFRICA)

E: salesEMEA@power-sonic.com

Smitspol 4, 3861 RS, Nijkerk, Netherlands

#### **GLOBAL HEADOUARTERS** (USA AND INTERNATIONAL EXCLUDING EMEA)

The Power-Sonic Corporation 365 Cabela Dr Suite 300, Reno, Nevada 89523 USA T: +1 619 661 2020

E: customer-service@power-sonic.com

## To ensure safe and efficient operation always refer to the latest edition of our Technical Manual, as published on our website. © 2018. Power-Sonic Corporation. All rights reserved. All trademarks are the property of their respective owners. All data subject to change without notice, E&O.E

# **FEATURES**

- Absorbent Glass Mat (AGM) technology for superior performance
- Valve regulated, maintenance-free spill proof construction
- · Rugged vibration and impact resistant ABS case
- Power/volume ratio yielding excellent energy density
- Gas recombination technology •
- Design life of 3-5 years in standby mode •
- UL 94 V-0 Flame-retardant case and cover

## APPROVALS

- Approved for transport by air. D.O.T., I.A.T.A., F.A.A. and C.A.B. certified
- UL 1989 Standard for Standby Batteries
- ISO9001:2015–Quality Management Systems
- IEC 60896-21/22 Stationary Lead-Acid Batteries
- EU 2023/1542 Compliant: European Battery Regulation
- VdS 2102en: Maintenance-Free Lead-Acid Battery
- NCP

## PERFORMANCE SPECIFICATIONS

Nominal Voltage	12 volts (6 cells)
Nominal Capacity   20-hr. (900mA to 10.50 volts)   10-hr. (1.70A to 10.50 volts)   5-hr. (3.22A to 9.60 volts)   1-hr. (11.80A to 9.60 volts)	18.00 AH 17.00 AH 16.10 AH 11.80 AH
Approximate Weight	12.79 lbs. (5.8 kg)
Internal Resistance (approx.)	14.0 milliohms
Max Short-Duration Discharge Current (10 Sec.)	170.0 amperes
<b>Shelf Life</b> (% of nominal capacity at 68°F (20°C) 1 Month 3 Month 6 Month	97% 91% 83%
<b>Operating Temperature Range</b> Charge Discharge	-4°F (-20°C) to 104°F (40°C) 5°F (-15°C) to 122°F (50°C)
Case	ABS Plastic Rated to UL 94 V-0
Power Sonic Chargers	PSC-121000ACX

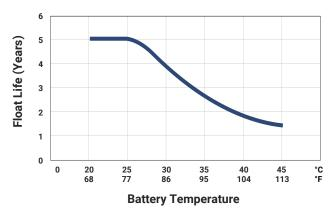
power-sonic.com



## **PS-12170 FR** 12V 18.0 AH @ 20-hr. 12V 17.0 AH @ 10-hr.

Rechargeable Sealed Lead Acid Battery PS – General Purpose Series

#### **FLOAT LIFE VS. TEMPEREATURE**



## CHARGING

**Cycle Applications:** Apply constant voltage charge at 2.35VPC to 2.45VPC (14.1 to 14.7 volts for 12V Monobloc) at 20°C. The initial charging current should be set at less than C/5 Amps. Switch to float charge when the current falls to a 3% capacity rate to avoid overcharging.

**Stand-By or "Float" Service:** Apply constant voltage charge of 2.25VPC to 2.30VPC (13.5 to 13.8 volts for 12V Monobloc) at 20°C. When held at this voltage, the battery will seek its own current level and maintain itself in a fully charged condition.

**Temperature Compensation:** Charging voltage for both cyclic and stand-by applications should be regulated in relation to ambient temperature. As temperature rises, charging voltage should be reduced to prevent overcharge and increased as the temperature falls to avoid undercharge.

For further charging information, including temperature compensation factors, see the Power-Sonic Technical Manual.

## **APPLICATIONS**

- General purpose
- Emergency lighting
- Medical
- Fire and security

#### GLOBAL HEADQUARTERS (USA AND INTERNATIONAL EXCLUDING EMEA)

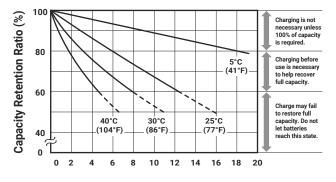
The Power-Sonic Corporation 365 Cabela Dr Suite 300, Reno, Nevada 89523 USA T: +1 619 661 2020 E: customer-service@power-sonic.com

#### **POWER-SONIC EMEA** (EMEA – EUROPE, MIDDLE EAST AND AFRICA) Power-Sonic EMEA

Smitspol 4, 3861 RS, Nijkerk, Netherlands T NL: + 31 33 7410 700 T UK: + 44 1268 560 686 T FR: + 33 344 32 18 17 E: salesEMEA@power-sonic.com

To ensure safe and efficient operation always refer to the latest edition of our Technical Manual, as published on our website. © 2018. Power-Sonic Corporation. All rights reserved. All trademarks are the property of their respective owners. All data sublect to change without notice. E&D.E

### **GENERAL RELATION OF CAPACITY VS. STORAGE TIME**



Standing Period (Months)

## **CHARGERS**

Power Sonic offers a wide range of chargers suitable for batteries with a variety of capacities.

Please refer to our website for more information on our switch mode and transformer type chargers.

Please contact our technical department for advice if you have difficulty in locating a suitable charger.

# **FURTHER INFORMATION**

Please refer to our website **www.power-sonic.com** for a complete range of useful downloads, such as product catalogs, material safety data sheets (MSDS), ISO certification, etc.

