





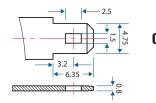
ICE

PS-1250 12V 4.5 AH @ 20-hr. 12V 4.2 AH @ 10-hr.

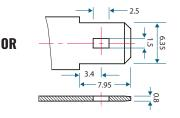
Rechargeable Sealed Lead Acid Battery PS Series - General Purpose

TERMINALS: (mm)

F1: Ouick disconnect tabs. 0.187" x 0.032" - Mate with AMP. INC. FASTON "187" series



F2: Ouick disconnect tabs. 0.250" x 0.032" - Mate with AMP. INC FASTON "250" series



Torque - Not Applicable

L:

notice

3.54 (90) W: 2.76 (70) H:

3.98 (101) TH: 4.21 (107) Tolerances for L. W. and HT are +/- 0.04 in. (+/- 1mm)

Tolerances for H dimensions are + 0.08 (+ 2mm) and

Н

-0.04 in. (- 1mm) All data subject to change without

Power-Sonic EMEA

T NL: + 31 33 7410 700

T UK: + 44 1268 560 686

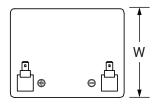
T FR: + 33 344 32 18 17

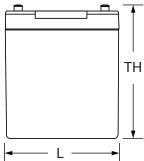
E: salesEMEA@power-sonic.com

Smitspol 4, 3861 RS, Nijkerk, Netherlands

Torque - Not Applicable

(Contact us for other terminal types) **DIMENSIONS:** inch (mm)





POWER-SONIC EMEA GLOBAL HEADOUARTERS (EMEA - EUROPE, MIDDLE EAST AND AFRICA)

(USA AND INTERNATIONAL EXCLUDING EMEA) The Power-Sonic Corporation 365 Cabela Dr Suite 300, Reno, Nevada 89523 USA T: +1 619 661 2020

E: customer-service@power-sonic.com

To ensure safe and efficient operation always refer to the latest edition of our Technical Manual, as published on our website. © 2018. Power-Sonic Corporation. All rights reserved. All trademarks are the property of their respective owners. All data subject to change without notice, E&O.E

FEATURES

- Absorbent Glass Mat (AGM) technology for superior performance
- Valve regulated, maintenance-free spill proof construction
- Rugged vibration and impact resistant ABS case
- Power/volume ratio yielding excellent energy density
- Gas recombination technology •
- Design life of 3-5 years in standby mode •

APPROVALS

- Approved for transport by air. D.O.T., I.A.T.A., F.A.A. and C.A.B. certified
- UL 1989 Standard for Standby Batteries
- ISO9001:2015–Quality Management Systems
- IEC 60896-21/22 Stationary Lead-Acid Batteries •
- EU 2023/1542 Compliant: European Battery Regulation

PERFORMANCE SPECIFICATIONS

Nominal Voltage	12 volts (6 cells)
Nominal Capacity 20-hr. (225mA to 10.50 volts) 10-hr. (420mA to 10.50 volts) 5-hr. (795mA to 9.60 volts) 1-hr. (2.66A to 9.60 volts)	4.50 AH 4.20 AH 3.97 AH 2.66 AH
Approximate Weight	3.09 lbs. (1.40 kg)
Internal Resistance (approx.)	48.0 miliohms
Max Short-Duration Discharge Current (5 Sec.)	75.0 amperes
Shelf Life	

PS series batteries may be stored for up to 6 months at 25 C(77 F) and then a freshening charge is required. For higher temperatures the time interval will be shorter.

Operating Temperature Range Charge Discharge	-4°F (-20°C) to 104°F (40°C) 5°F (-15°C) to 122°F (50°C)
Case	ABS Plastic Rated to UL 94 H-B

Power Sonic Chargers

PSC-12500ACX

power-sonic.com

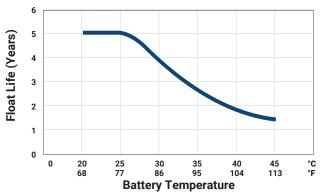


PS-1250 12V 4.5 AH @ 20-hr. 12V 4.2 AH @ 10-hr.

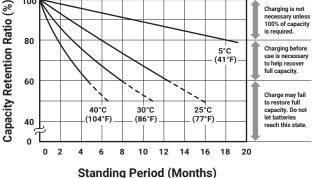
Charging is not

Rechargeable Sealed Lead Acid Battery PS Series - General Purpose

FLOAT LIFE VS. TEMPEREATURE



100



GENERAL RELATION OF CAPACITY VS. STORAGE TIME

CHARGING

Cycle Applications: Apply constant voltage charge at 2.35VPC to 2.45VPC (14.1 to 14.7 volts for 12V Monobloc) at 20°C. The initial charging current should be set at less than C/5 Amps. Switch to float charge when the current falls to a 3% capacity rate to avoid overcharging.

Stand-By or "Float" Service: Apply constant voltage charge of 2.25VPC to 2.30VPC (13.5 to 13.8 volts for 12V Monobloc) at 20°C. When held at this voltage, the battery will seek its own current level and maintain itself in a fully charged condition.

Temperature Compensation: Charging voltage for both cyclic and stand-by applications should be regulated in relation to ambient temperature. As temperature rises, charging voltage should be reduced to prevent overcharge and increased as the temperature falls to avoid undercharge.

For further charging information, including temperature compensation factors, see the Power-Sonic Technical Manual.

APPLICATIONS

- General purpose
- Emergency lighting •
- Medical
- Fire and security

GLOBAL HEADOUARTERS (USA AND INTERNATIONAL EXCLUDING EMEA)

The Power-Sonic Corporation 365 Cabela Dr Suite 300. Reno, Nevada 89523 LISA T: +1 619 661 2020 E: customer-service@power-sonic.com

POWER-SONIC EMEA (EMEA - EUROPE, MIDDLE EAST AND AFRICA)

Power-Sonic EMEA Smitspol 4, 3861 RS, Nijkerk, Netherlands T NL: + 31 33 7410 700 T UK: + 44 1268 560 686 TER: + 33 344 32 18 17 E: salesEMEA@power-sonic.com

To ensure safe and efficient operation always refer to the latest edition of our Technical Manual, as published on our website. © 2018. Power-Sonic Corporation. All rights reserved. All trademarks are the property of their respective owners. All data subject to change without notice, E&O.E

CHARGERS

Power Sonic offers a wide range of chargers suitable for batteries with a variety of capacities.

Please refer to our website for more information on our switch mode and transformer type chargers.

Please contact our technical department for advice if you have difficulty in locating a suitable charger.

FURTHER INFORMATION

Please refer to our website www.power-sonic.com for a complete range of useful downloads, such as product catalogs, material safety data sheets (MSDS), ISO certification, etc.



power-sonic.com